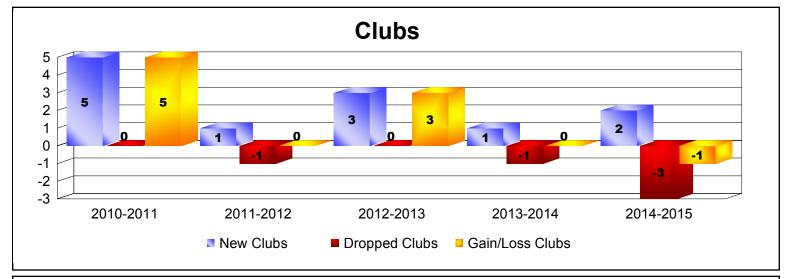
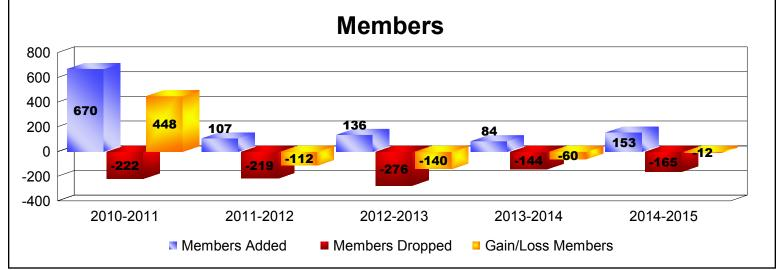
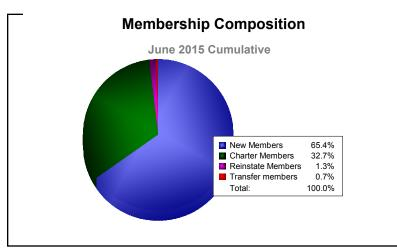
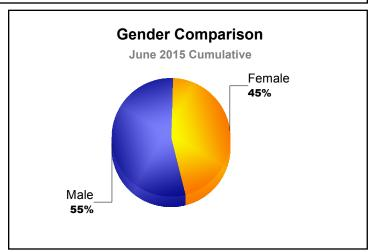
District 301A3 As of June 2015 Cumulative

Year	New Clubs	Dropped Clubs	Gain/ Loss Clubs	New Members	Charter Members	Reinstate Members	Transfer Members	Total Member Added	Total Members Dropped	Gain/ Loss Members
2010-2011	5	0	5	411	255	3	1	670	-222	448
2011-2012	1	-1	0	33	25	5	44	107	-219	-112
2012-2013	3	0	3	20	73	43	0	136	-276	-140
2013-2014	1	-1	0	57	25	2	0	84	-144	-60
2014-2015	2	-3	-1	100	50	2	1	153	-165	-12
Average	2	-1	1	124	86	11	9	230	-205	25









MBR0065 Page 1 of 1 7/23/2015 9:11:40AM